

Designation: D 610 - 01

Standard Test Method for Evaluating Degree of Rusting on Painted Steel Surfaces¹

This standard is issued under the fixed designation D 610; the number immediately following the designation indicates the year of original adoption or, in the case of revision, the year of last revision. A number in parentheses indicates the year of last reapproval. A superscript epsilon (ϵ) indicates an editorial change since the last revision or reapproval.

This standard has been approved for use by agencies of the Department of Defense.

1. Scope*

- 1.1 This test method covers the evaluation of the degree of rusting on painted steel surfaces. The visual examples which depict the percentage of rusting given in the written specifications form part of the standard. In the event of a dispute, the written definition prevails. These visual examples were developed in cooperation with SSPC: The Society for Protective Coatings to further standardization of methods.
- 1.2 This standard does not purport to address all of the safety concerns, if any, associated with its use. It is the responsibility of the user of this standard to establish appropriate safety and health practices and determine the applicability of regulatory limitations prior to use.

2. Referenced Documents

2.1 ASTM Adjunct/SSPC: The Society for Protective Coatings

SSPC-VIS 2/ASTM D 610 Standard Method of Evaluating Degrees of Rusting on Painted Steel Surfaces²

3. Significance and Use

- 3.1 The amount of rusting beneath or through a paint film is a significant factor in determining whether a coating system should be repaired or replaced. This test method provides a standardized means for quantifying the amount and distribution of visible surface rust.
- 3.2 The degree of rusting is evaluated using a zero to ten scale based on the percentage of visible surface rust.

3.3 The distribution of the rust is classified as spot rust, general rust, pinpoint rust or hybrid rust.

4. Interferences

- 4.1 The visual examples that are part of this test method and the associated rust-grade scale cover only rusting evidenced by visible surface rust.
- 4.2 The use of the visual examples requires the following cautions:
- 4.2.1 Some finishes are stained by rust. This staining must not be confused with the actual rusting involved.
- 4.2.2 Accumulated dirt or other material may make accurate determination of the degree of rusting difficult.
- 4.2.3 Certain types of deposited dirt that contain iron or iron compounds may cause surface discoloration that should not be mistaken for corrosion.
- 4.2.4 Failure may vary over a given area. Discretion must therefore be used when selecting a single rust grade or rust distribution that is to be representative of a large area or structure, or in subdividing a structure for evaluation.
- 4.2.5 The color of the finish coating should be taken into account in evaluating surfaces as failures will be more apparent on a finish that shows color contrast with rust, such as used in these reference standards, than on a similar color, such as an iron oxide finish.

5. Procedure

- 5.1 Select an area to be evaluated.
- 5.2 Determine the type of rust distribution using definitions in Table 1 and visual examples in Fig. 1, Fig. 2, and Fig. 3.
- 5.3 Estimate percentage of surface area rusted using the visual examples in Fig. 1, Fig. 2, and Fig. 3 or SSPC-VIS 2, or both, by electronic scanning techniques or other method agreed upon by contracting parties.

Note 1—The numerical rust grade scale is an exponential function of the area of rust. The rust grade versus area of rust is a straight line plot on semilogarithmic coordinate from rust grade 10 to rust grade 4. The slope of the curve was changed at 10 % of the area rusted to 100 % rusted to permit inclusion of complete rusting on the 0 to 10 rust scale.

¹ This test method is under the jurisdiction of ASTM Committee D01 on Paint and Related Coatings, Materials, and Applications and is the direct responsibility of Subcommittee D01.46 on Industrial Protective Coatings.

This test method has been jointly approved by ASTM and SSPC: The Society for Protective Coatings.

Current edition approved May 10, 2001. Published July 2001. Originally published as D 610-41. Last previous edition D 610-95.

² Colored visual examples are available at a nominal cost from ASTM Head-quarters (request Adjunct ADJD0610a), SSPC Publication No. 00-08 from SSPC: The Society for Protective Coatings, 40 24th Street, Sixth Floor, Pittsburgh, PA 15213, www.sspc.org.

TABLE 1 Scale and Description of Rust Ratings

Rust Grade	Percent of Surface Rusted	Visual Examples		
		Spot(s)	General (G)	Pinpoint (P)
10	Less than or equal to 0.01 percent		None	
9	Greater than 0.01 percent and up to 0.03 percent	9-S	9–G	9–P
8	Greater than 0.03 percent and up to 0.1 percent	8–S	8–G	8-P
7	Greater than 0.1 percent and up to 0.3 percent	7–S	7–G	7–P
6	Greater than 0.3 percent and up to 1.0 percent	6-S	6–G	6-P
5	Greater than 1.0 percent and up to 3.0 percent	5-S	5–G	5-P
4	Greater than 3.0 percent and up to 10.0 percent	4-S	4–G	4–P
3	Greater than 10.0 percent and up to 16.0 percent	3-S	3–G	3-P
2	Greater than 16.0 percent and up to 33.0 percent	2-S	2–G	2-P
1	Greater than 33.0 percent and up to 50.0 percent	1-S	1–G	1–P
0	Greater than 50 percent		None	

- 5.4 Use percentage of surface area rusted to identify rust grade (see Table 1). Assign rust rating using rust grade of 0-10 followed by the type of rust distribution identified by S for spot, G for general, P for pinpoint or H for Hybrid.
- 5.5 The visual examples are not required for use of the rust-grade scale since the scale is based upon the percent of the area rusted and any method of assessing area rust may be used to determine the rust grade.

6. Report

- 6.1 Identify sample or area evaluated.
- 6.2 Report rust grade using rating of 0-10.

6.3 Report rust distribution using S for Spot, G for General, P for Pinpoint and H for Hybrid.

7. Precision and Bias

7.1 No precision or bias statement can be made for this test method.

8. Keywords

8.1 corrosion; rusting

S: Spot Rusting—Spot rusting occurs when the bulk of the rusting is concentrated in a few localized areas of the painted surface. The visual examples depicting this type of rusting are labeled 9-S thru 1-S (See Fig. 1, Fig. 2, and Fig. 3).

G: General Rusting—General rusting occurs when various size rust spots are randomly distributed across the surface. The visual examples depicting this type of rusting are labeled 9-G thru 1-G. (See Fig. 1, Fig. 2, and Fig. 3).

P: Pinpoint Rusting—Pinpoint rusting occurs when the rust is distributed across the surface as very small individual specks of rust. The visual examples depicting this type of rusting are labeled 9-P through 1-P. (See Fig. 1, Fig. 2, and Fig. 3).

H: Hybrid Rusting—An actual rusting surface may be a hybrid of the types of rust distribution depicted in the visual examples. In this case, report the total percent of

rust to classify the surface. 9-H through 1-H.

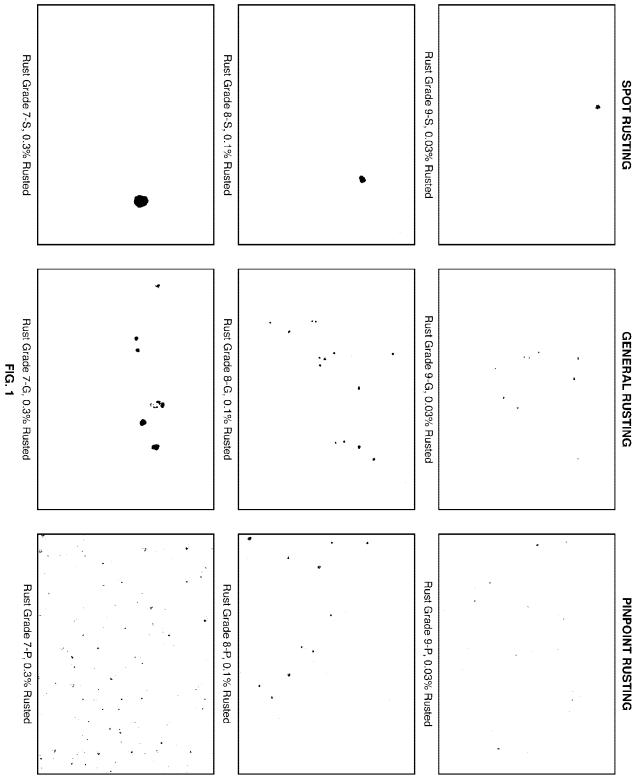


FIG. 1 Examples of Area Percentages

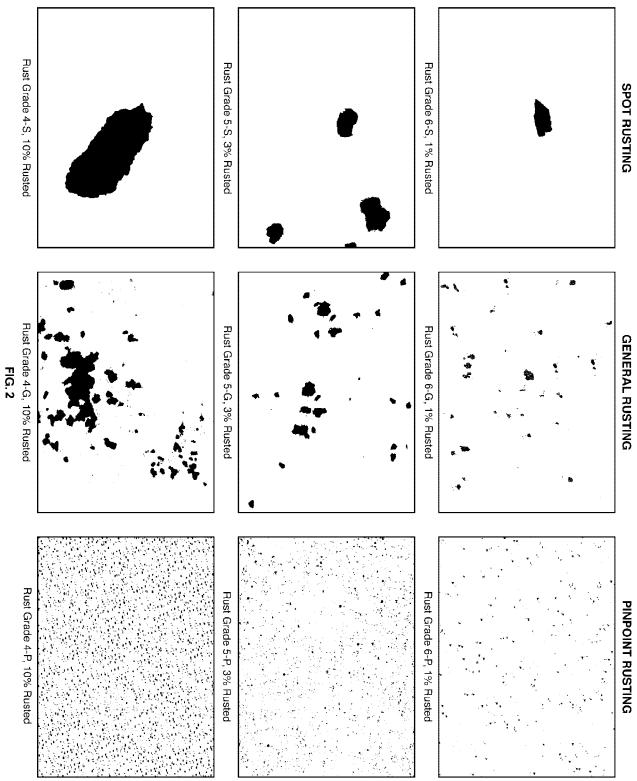


FIG. 2 Examples of Area Percentages




FIG. 3 Examples of Area Percentages

SUMMARY OF CHANGES

Committee D01 has identified the location of selected changes to this standard since the last date of issue that may impact the use of this standard.

- (I) This test method revised in 2001 to include the rust distribution information.
- (2) The visual examples were changed from nine pictorial representation to twenty-seven rust grade and rust distribution visual examples.
- (3) Previously numerical rust grade rating of 0-10 were used. Now rust grade of 0-10 are followed by rust distribution of *S*, *G.P* or *H*

ASTM International takes no position respecting the validity of any patent rights asserted in connection with any item mentioned in this standard. Users of this standard are expressly advised that determination of the validity of any such patent rights, and the risk of infringement of such rights, are entirely their own responsibility.

This standard is subject to revision at any time by the responsible technical committee and must be reviewed every five years and if not revised, either reapproved or withdrawn. Your comments are invited either for revision of this standard or for additional standards and should be addressed to ASTM International Headquarters. Your comments will receive careful consideration at a meeting of the responsible technical committee, which you may attend. If you feel that your comments have not received a fair hearing you should make your views known to the ASTM Committee on Standards, at the address shown below.

This standard is copyrighted by ASTM International, 100 Barr Harbor Drive, PO Box C700, West Conshohocken, PA 19428-2959, United States. Individual reprints (single or multiple copies) of this standard may be obtained by contacting ASTM at the above address or at 610-832-9585 (phone), 610-832-9555 (fax), or service@astm.org (e-mail); or through the ASTM website (www.astm.org).